
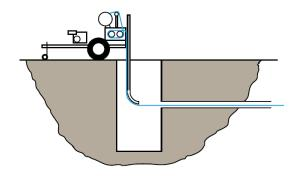
# **DATASHEET: CLY 750 3 - 1000**

### 1000kg Multi-purpose Winch







The 210 winch is a multipurpose machine for both overhead and underground cable installation. For pulling overhead lines a synthetic pulling rope is used, and for underground cable pulling there is a special model with steel wire rope.

The machine has two speeds, with the higher gear giving half pulling force.

The winch is mounted on a trailer it road suspension and adjustable anchoring legs. A very compact and lightweight machine ideally suited for the multitude of different jobs that must be carried out.

#### **Basic Equipment**

- Engine: 4-stroke petrol engine 13hp with electric start
- Gearbox
- Dual capstan wheels
- Full road suspension
- Dynamometer
- Variable pulling force
- Line spreader
- Tool set
- Support legs

(No drums included)

#### **Technical Data**

Pulling force 1000/500 kp

Speed 20/40 m/min

Pulling speed140 m/min (overhead)

Dimensions L: 2500mm

W: 1270mm H: 1050mm

Weight 260kg

### **DATASHEET: CLY 750 3 - 1000**

## 1000kg Multi-purpose Winch

The Line machine 210 can also be used to pull underground cables using steel wire (Art. No. 3060-0010 + 7540-001 500m, 5mm) rope and the capstan wheels. The winch is equipped with a dynamometer on which the maximum pulling force can be preset.

Double bull wheels give a maximum line pull of 1000kg.


The machine allows the use of an adjustable boom for horizontal line pull in ducts and open trenches.

Art. No. 2100-0020





The drum here is a split drum for dismantling old line



The line machine can be fitted with several different types of drums.



Many of the drums you have for your 204 winch can also be used for 210

Clydesdale Ltd, 3 Sunbeam Road, Woburn Road Industrial Estate, Kempston, Bedfordshire MK42 7BZ Tel: 01234 855855 ¦ Fax: 01234 855800 ¦ Email: sales@clydesdale.net ¦ Web: www.clydesdale.net